# **Oak Hill®** Handle Trim Kit for 2 Way or 3 Way In-Wall Diverter

Models: D35155430 - Lever Handle


**D35155434 - Cross Handle** 

To be used with

D35000420.191 - 3/2 Two Way In-Wall Diverter

D35000430.191 - 4/3 Three Way In-Wall Diverter

Thank you for selecting DXV. To ensure that your installation proceeds smoothly, please read these instructions carefully before you begin.



#### **RECOMMENDED TOOLS AND MATERIALS**

Most of the procedures require the use of common tools and materials, which are available from hardware and plumbing supply stores. It is essential that the tools and materials be on hand before work has begun.



Flat Blade Screwdriver



Phillips Screwdriver



Ш

S

ш

 $\alpha$ 

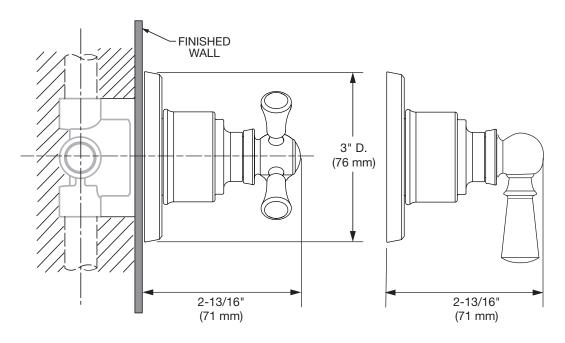
Ш

⋖

Plumbers' Putty or Caulking

#### **ROUGHING-IN DIMENSIONS:**

• For reference



#### In the United States:

DXV

One Centennial Avenue Piscataway, New Jersey 08855 Attention: Director of Customer Care

For residents of the United States, warranty information may also be obtained by calling the following toll free number: (800) 227-2734 www.DXV.com

### In Canada:

DXV 5900 Avebury Road Mississauga, Ontario L5R 3M3 Canada

Toll Free: 1-800-387-0369 Local: 905-306-1093 Fax: 1-800-395-1498 www.DXV.ca

#### In Mexico:

DXV Via Morelos 330

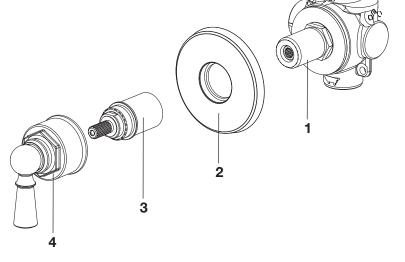
Col. Santa Clara Coatitla Ecatepec, Estado de México 55540

Toll Free: 01-800-8391200 www.DXV.mx

## **INSTALL HANDLE**

**CAUTION** Turn off hot and cold water supplies before beginning.

- Push Escutcheon (2) on to Cartridge (3).
- Thread Cartridge (3) on to Diverter Valve (1) until the Escutcheon (2) is flush against the finished wall.
- Thread Handle (4) on to the Cartridge (3).







MODEL NUMBER

Lever Handle D35155430 **Cross Handle** D35155434

Replace the "YYY" with appropriate finish code

POLISHED CHROME	100
BRUSHED NICKEL	144
PLATINUM NICKEL	150
SATINE BRASS	427

