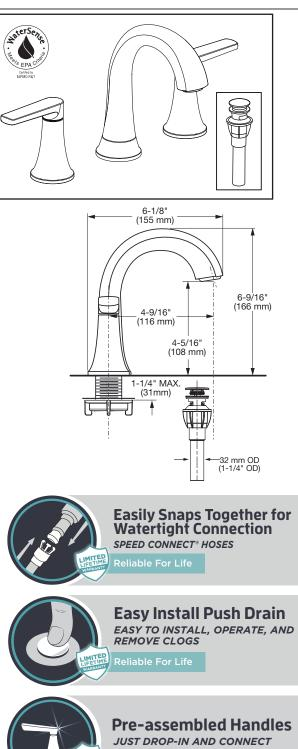


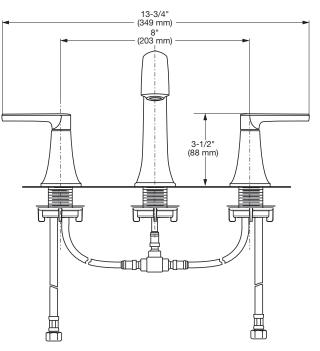
## **Becklow**<sup>™</sup> 2-Handle Widespread Bath Faucet



Reliable For Life

#### MODEL NUMBER:

- **7429801.002** Chrome finish.
- **7429801.295** Brushed Nickel finish.
- □ 7429801.243 Matte Black finish.



Effortless elegance, leading-edge style and thoughtful innovation combine to make American Standard faucets the perfect choice for those who are unwilling to sacrifice style for performance.

#### **GENERAL DESCRIPTION:**

Non-metal valve bodies with reinforced brass sleeves and flexible hose connections for 6" to 12" (152 to 305 mm) installations. 1/4 turn washerless ceramic disc valve cartridges. Drain body with 1-1/4 inch (32 mm) tail piece. 1.2 gpm/4.5 L/min. maximum flow rate.

#### **PRODUCT FEATURES:**

**Easy Install Push Drain:** Easy to install, operate and remove clogs

**Metal Construction:** Built for durability and dependability **Ceramic Disc Valve Cartridges:** Lifetime of drip-free performance

Limited Lifetime Warranty: Reliable function, lustrous finish for life

WaterSense Certified: Saves water without sacrificing performance

Choice of Finishes: Chrome, Brushed Nickel, or Matte Black

#### SUGGESTED SPECIFICATION:

2-Handle widespread bath faucet shall feature metal spout. Shall also feature 1/4 turn washerless ceramic disc valve cartridges. Shall also feature Speed Connect Installation System. Shall also feature a non-metal Easy Install Push Drain body. Fitting shall be American Standard Model # 7429801.002, 7429801.295, 7429801.243.

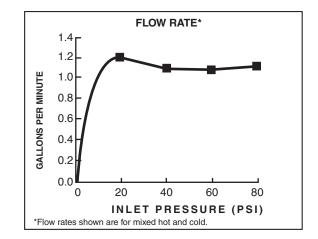


# **Becklow**<sup>™</sup> 2-Handle Widespread Bath Faucet

### **CODES AND STANDARDS**

These products meet or exceed the following codes and standards:

ANSI A117.1 ASME A112.18.1 CSA B125.1 NSF/ANSI/CAN 61: Q≤1 NSF/ANSI 372



Product Number	Description
7429801.002	Widespread lavatory. Metal lever handles. Easy Install Push drain. Chrome finish.
7429801.295	Widespread lavatory. Metal lever handles. Easy Install Push drain. Brushed Nickel finish.
7429801.243	Widespread lavatory. Metal lever handles. Easy Install Push drain. Matte Black finish.

ADA Meets the American Disabilities Act Guidelines ANSI A117.1 Requirements for the physically challenged.