

HERITAGE/AMARILIS

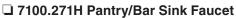
SINGLE-HANDLE PANTRY/BAR SINK FAUCET

WITH BRASS GOOSENECK SPOUT

MODEL NUMBER:

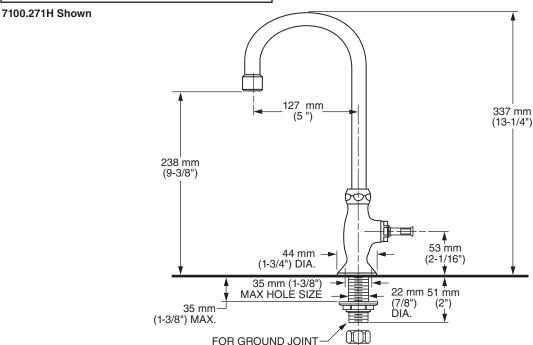
☐ 7100.241H Pantry/Bar Sink Faucet Gooseneck swivel spout. Metal lever handle.





Gooseneck swivel spout. Brass wrist blade handle





OR 1/2" O.D. SLIP CONNECTION

GENERAL DESCRIPTION:

Durable brass construction. Amarilis 1/4 trun washerless ceramic disc valve cartridge. One-half inch male inlet shank with brass coupling nut and shank nut. Choice of wrist blade or lever handle. Brass gooseneck swivel spout. 1.5 gpm/5.7 L/min. maximum flow rate. For cold or tempered water.

PRODUCT FEATURES:

Solid Brass Construction: Durable - Excellent in high use applications. Ideal for prolonged contact with water.

Ceramic Disc Valve Cartridge: Assures a lifetime of drip-free performance.

Lead Free: Faucet contains ≤ 0.25% total lead content by weighted average.

SUGGESTED SPECIFICATION

Single handle pantry/bar sink faucet shall feature cast brass construction. Shall feature all brass shank nut and coupling nut. Shall also feature 1/4 turn washerless ceramic disc valve cartridge. 1.5gpm/5.7L/min. maximum flow rate. Faucet shall be American Standard Model # 7100.

© 2016 AS America Inc. Revised 8/16



HERITAGE/AMARILIS

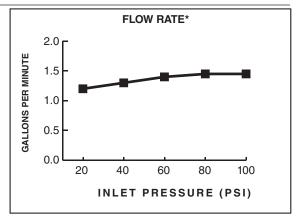
SINGLE-HANDLE PANTRY/BAR SINK FAUCET

WITH BRASS GOOSENECK SPOUT

CODES AND STANDARDS

These products meet or exceed the following codes and standards:

ASME A112.18.1 CSA B125.1 NSF 61/Section 9 NSF 372



		Finish
Boo dood		Polished Chrome
Product Number	Description	002
7100.241H	Pantry/Bar faucet. Metal Lever handle.	
7100.271H	Pantry/Bar faucet. Brass Wrist Blade handle.	

E

Meets the American Disabilities Act Guidelines and **ANSI A117.1** Requirements for accessible and usable building facilities - check local codes