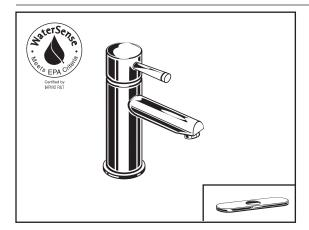


## SERIN® SINGLE CONTROL LAVATORY FAUCET

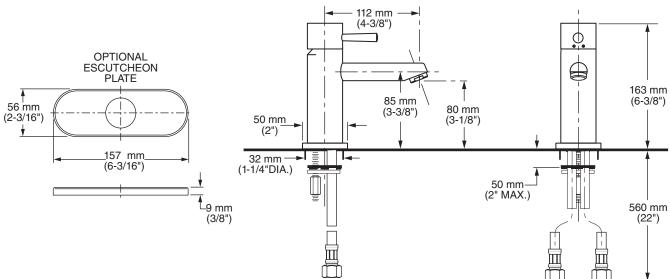


#### **MODEL NUMBER:**

□ 2064.LDH.101 Serin Single Control Monoblock Less drain. Less drain hole.

### **AVAILABLE ACCESSORY:**

□ 2064.101P Escutcheon Plate Only



## **GENERAL DESCRIPTION:**

Brass body. Washerless 35 mm ceramic disc valve cartridge with integral hot limit safety stop. Braided flexible supply hoses with 3/8" compression connectors. 20" (500 mm) long flexible stainless steel drain cable is pre-assembled to faucet body. Metal lever handle with Red/Blue indicators. Metal Speed Connect® drain body with 1-1/4" (32 mm) tail piece. 1.2 gpm/4.5 L/min. maximum flow rate. Fitting can be mounted on 4" centers using optional escutcheon (2064.101P) or single hole mounting method.

## **PRODUCT FEATURES:**

**Brass Construction:** Durable. Easy to clean. Ideal for prolonged contact with water.

**Ceramic Disc Valve Cartridge:** Assures a lifetime of smooth handle operation and drip-free performance.

**Adjustable Hot Limit Safety Stop:** Limits the amount of hot water allowed to mix with cold. Reduces the risk of accidental scalding.

#### **Exclusive Speed Connect Metal Drain:**

- Fewer parts. Installs in less time.
- No adjustments required seals the first time, every time.
- Flexible stainless steel cable installs effortlessly in tight spaces.

**Lead Free:** Faucet contains ≤ 0.25% total lead content by weighted average.

#### SUGGESTED SPECIFICATION

Single control lavatory faucet shall feature a brass body and metal lever handle. Fitting shall be equipped with flexible supplies with 3/8" compression connectors. Shall also feature washerless ceramic disc valve cartridge with an integral hot limit safety stop. Shall also feature a metal drain body with stainless steel cable actuation. Fitting shall be American Standard Model # 2064.LDH.101.

© 2020 AS America, Inc.

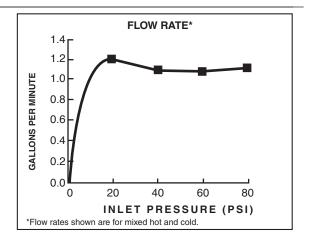


# SERIN® SINGLE CONTROL LAVATORY FAUCET

## **CODES AND STANDARDS**

These products meet or exceed the following codes and standards:

ANSI A117.1 ASME A112.18.1 CSA B125.1 NSF 61/Section 9 and Annex G



		Finish Options	
Draduat		Polished Chrome	PVD Brushed Nickel
Product Number	Description	002	295
2064.101	Serin Single Control Monoblock. Metal Speed Connect® pop-up drain.		
2064.101P	Optional Escutcheon Plate (for mounting on 4" centers).		_
2064.LDH.101	Serin Single Control Monoblock. Less Drain. Less Drain Hole.		

Meets the American Disabilities Act Guidelines and ANSI A117.1 Requirements for the physically challenged.

