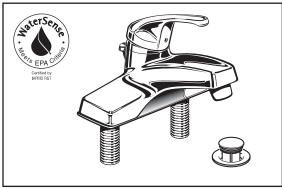


COLONY® SINGLE CONTROL LAVATORY FAUCET

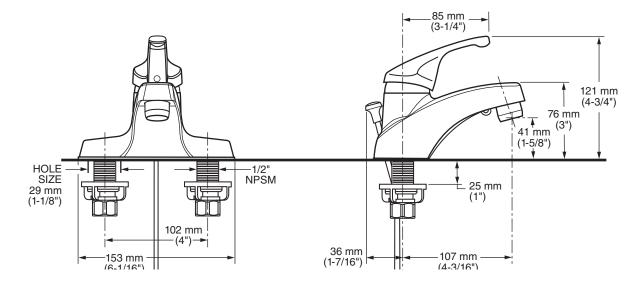


2175.200 Shown

MODEL NUMBER:

- □ 2175.200 Colony Single Control Centerset Metal lever handle. 50/50 Pop-up drain.
- □ 2175.202 Colony Single Control Centerset Metal lever handle. Pop-up drain.
- ☐ 2175.205 Colony Single Control Centerset

 Metal lever handle. Less drain. With pop-up hole, plug button and rod.



GENERAL DESCRIPTION:

Single control lavatroy faucet on 4" centers. Washerless 40 mm ceramic disc valve cartridge. Cast brass waterway with 1/2" male threaded brass inlet shanks. Metal body. Notched underbody to receive chain and stopper. 1.2 gpm/4.5 L/min. maximum flow rate. Metal lever handle with large "comfort zone

PRODUCT FEATURES:

Cast Brass Underbody with "City Shanks":

Strong and durable. Integral tabs on casting provide a wobble-free installation.

Ceramic Disc Valve Cartridge: Assures a lifetime of drip-free performance.

Lead Free: Faucet contains ≤ 0.25% total lead content by weighted average.

 $\textbf{Longer Spout:} \ \textbf{Provides extended reach into lavatory}.$

Memory Position Valving: Allows user to turn valve on and off at preferred temperature setting without readjusting handle position each time.

Large "Comfort Zone": Allows easy fine tuning of temperature.

Simple Installation: Fast and easy one person installation. Faucet drops in from top. Quick spin nuts secure faucet in place.

SUGGESTED SPECIFICATION

Single control lavatory fitting shall feature cast brass waterways. Shall also feature washerless 40 mm ceramic disc valve cartridge. Fitting shall be American Standard Model # 2175.____.

© 2017 AS America, Inc.

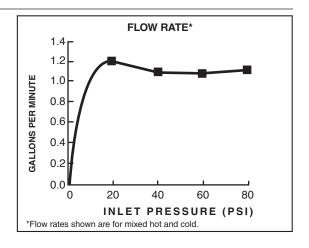


COLONY® SINGLE CONTROL LAVATORY FAUCET

CODES AND STANDARDS

These products meet or exceed the following codes and standards:

ANSI A117.1 ASME A112.18.1 NSF 61/Section 9 and Annex G CSA B125.1



			Finish Option
			Polished Chrome
Product Number	Description		002
2175.200	Colony Single Control Centerset. 50/50 Pop-up drain.	(K)	
2175.202	Colony Single Control Centerset. Metal pop-up drain.	À	
2175.205	Colony Single Control Centerset. Less drain. With pop-up hole and rod.) DA	



Meets the American Disabilities Act Guidelines and **ANSI A117.1** Requirements for the physically challenged.

AERATOR MODIFICATIONS***	Parts Suffix**
0.5 gpm (1.9 Lpm) PCA* Spray	F05
0.5 gpm (1.9 Lpm) Vandal Resistant PCA Spray	V05
1.0 gpm (3.8 Lpm) PCA Aerator	F10
1.0 gpm (3.8 Lpm) Vandal Resistant PCA Aerator	V10
1.2 gpm (4.5 Lpm) Vandal Resistant PCA Aerator	V12
1.5 gpm (5.7 Lpm) Vandal Resistant PCA Aerator	V15

 $^{^{\}star}$ PCA — Pressure Compensating

^{**}To modify a product, add suffix after the 4th digit (ex. 2064 ${f F05}$ 101.002)

^{***}Modified product models are **NOT** WaterSense certified.