

NEXTGEN™ SELECTRONIC® INTEGRATED TOUCHLESS LAVATORY FAUCET

BATTERY POWERED



FEATURES:

- Touchless operation limits the spread of germs for a safer restroom
- CR-P2 lithium battery preinstalled in the faucet
- Battery Life: 5 years @ 4,000 uses per month
- Clean, Integrated Design: All electronics contained in faucet spout. No control box below deck.
- Easy Installation & Maintenance: Faucet installs from the top. All serviceable parts are easily accessible.
- Flexible Selectronic® Platform with programmable sensor and interchangeable power supplies.
- Self-Cleaning Solenoid Reduces Maintenance: Integral wiper spring prevents clogging and run-on. Silicon seals.
- Adjustable Range: Detection zone can be adjusted manually or with optional remote control.
- Fail-Safe: Faucet automatically shuts off upon loss of power or dead battery. No reset required.
- Single Inlet: For cold or tempered water. Filter assembly protects the solenoid valve from debris.
- Optional Remote Control Allows for Customization
 - Auto Purge: Periodically purges stagnant water from faucet and supply lines. Frequency and duration are adjustable.
 - Safety Timer: Turns water off if the sensor is blocked for 55 seconds. Timing is adjustable.
 - Cleaning and Thermal Disinfection
- Lead-Free: Faucet contains ≤ 0.25% total lead content by weighted average.

MODEL NUMBER:

■ DC POWERED

- 7755.103 0.35 gpm pressure compensating, vandal-resistant multi-laminar spray.
- □ 7755.105 0.5 gpm pressure compensating, vandal-resistant multi-laminar spray.



 7755.115 1.5 gpm pressure compensating, vandal-resistant laminar flow outlet with adjustable spray face.

■ OPTIONAL 4" and 8" Deck Plates

- □ 775P.400 4" metal deck plate with 1/4" fixation studs and quick spin nuts. Includes fixation screw that prevents the spout from rotating.
- □ 775P.800 8" metal deck plate with 1/4" fixation studs and quick spin nuts. Includes fixation screw that prevents the spout from rotating.

■ OPTIONAL Remote Control

GOSXRCT Remote control adjusts setup parameters and allows for customization of functions. Can be used to program all Selectronic faucets and flush valves.

DESCRIPTION:

Deck-mount electronic faucet with touchless operation. Integrated design with sensor, solenoid valve and electronics enclosed in the spout. Water pressure range from 20 - 120 psi. Vandal-resistant single-post mounting. Single inlet for cold or tempered water. Pre-installed 24" flexible inlet hose with filter assembly and 3/8" compression fitting.

RECOMMENDED SPECIFICATION:

Electronic, sensor-operated lavatory faucet shall feature a programmable sensor and an electronically operated self-cleaning solenoid valve with chemical resistant silicon seals. Shall feature an integrated design with all electronics enclosed in the spout. Shall also feature a vandal resistant metal body with single-post mounting. Shall meet ANSI A112.18.1 and ANSI 117.1 codes. Model shall be American Standard # 7755.1__.002

© 2022 AS America Inc. 4/22



NEXTGEN™ SELECTRONIC® INTEGRATED TOUCHLESS LAVATORY FAUCET

BATTERY POWERED

CODES AND STANDARDS

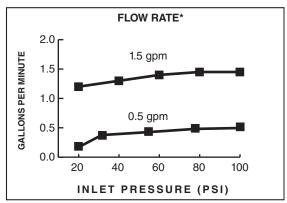
These products meet or exceed the following codes and standards:

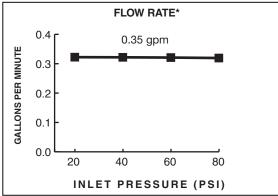
ANSI A117.1 ASME A112.18.1 CSA B 125 NSF 372 NSF 61

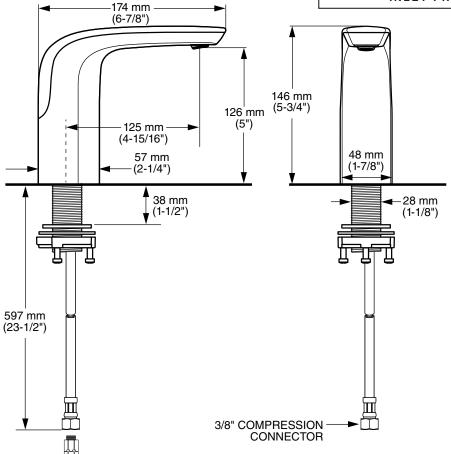


MEETS THE AMERICAN DISABILITIES ACT GUIDELINES AND ADA ANSI A117.1 REQUIREMENTS FOR ACCESSIBLE AND USABLE BUILDING FACILITIES-CHECK LOCAL CODES

FINISHES:	
Polished Chrome	.002
Brushed Nickel	.295







PART OF LIXIL

4/22 © 2022 AS America Inc.