Lucerne[™] Wall-Hung Lavatory

VITREOUS CHINA

BARRIER FREE

Lucerne™ Wall-Hung Lavatory

- Wall-hung sink
- Vitreous china
- Front overflow
- D-shaped bowl
- Self-draining deck area with contoured back and side splash shields
- Faucet ledge
- Compliant with Texas Accessibility Standard (TAS) for children age group 13 and up

Faucet holes on 203 mm (8") centers:

- ☐ 0356.028 For exposed bracket support (by others)
- □ 0356.015 For wall hanger (included) or concealed arms support (by others)
- □ 0356.915 For wall hanger (included) or concealed arms support (by others) less overflow
- □ 0356.037 For wall hanger (included) or concealed arms support (by others) with extra 35 mm (1-3/8") hole for soap/lotion dispenser (by others) on right-hand side

Faucet holes on 102 mm (4") centers:

- □ 0355.027 For exposed bracket support (by others)
- ☐ 0355.012 For wall hanger (included) or concealed arms support (by others)
- □ 0355.912 For wall hanger (included) or concealed arms support (by others) less overflow
- □ 0355.056 For wall hanger (included) or concealed arms support (by others) with extra 35 mm (1-3/8") hole for soap/lotion dispenser (by others) on left-hand side
- □ 0355.034 For wall hanger (included) or concealed arms support (by others) with extra 35 mm (1-3/8") hole for soap/lotion dispenser (by others) on right-hand side
- □ 0355.041 With two holes spaced 343 mm (13-1/2") in back splash for 10 mm (3/8") bolts (by others)

Single center faucet hole:

- □ 0356.041 For exposed bracket support (by others)
- □ 0356.421 For wall hanger (included) or concealed arms support (by others)
- □ 0356.921 For wall hanger (included) or concealed arms support (by others) less overflow
- □ 0356.439 For wall hanger (included) or concealed arms support (by others) with single faucet hole on right
- □ 0356.066 For exposed bracket support (by others) with single faucet hole on right
- □ 0356.115 For wall hanger (included) or concealed arms support (by others) with extra 35 mm (1-3/8") hole for soap/lotion dispenser (by others) on left-hand side
- 0356.137 For wall hanger (included) or concealed arms support (by others) with extra 35 mm (1-3/8") hole for soap/lotion dispenser (by others) on right-hand side



0355.012



0356.041

SEE FOLLOWING PAGES FOR ROUGHING-IN DIMENSIONS

Compliance Certifications - Meets or Exceeds the Following Specifications:

 ASME A112.19.2 / CSA B45.1 for Vitreous China Fixtures

Nominal Dimensions:

540 x 464 mm (21-1/4" x 18-1/4")

Bowl sizes:

379 mm (14-7/8") wide 254 mm (10") front to back 165 mm (6-1/2") deep

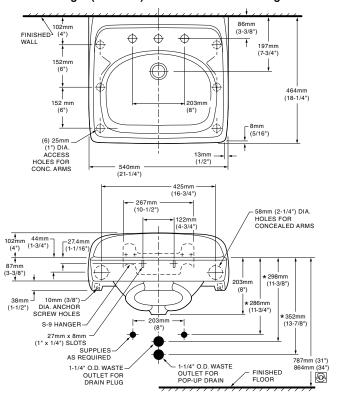
To Be Specified:

- ☐ Color: ☐ White
- □ Faucet:
- □ Faucet Finish:
- □ Supplies:
- ☐ 1-1/4" Trap:
- ☐ Bracket Support (by others):
- ☐ Concealed Arms Support (by others):

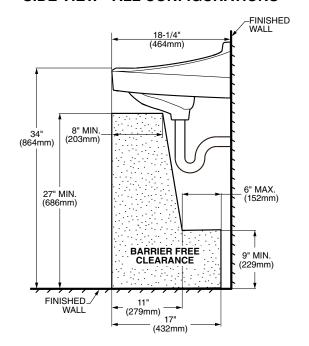
BARRIER FREE

VITREOUS CHINA

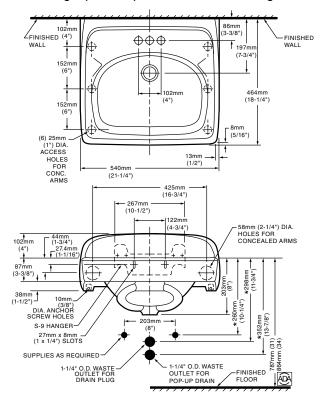
8" CENTER CONFIGURATIONS All Wall Hanger (included) or Concealed Arm Configurations



SIDE VIEW - ALL CONFIGURATIONS



4" CENTER CONFIGURATIONS All Wall Hanger (included) or Concealed Arm Configurations



TO DIMENSIONS SHOWN FOR LOCATION OF SUPPLIES AND "P"
TRAP ARE SUGGESTED. PROVIDE SUITABLE REINFORCEMENT
FOR ALL WALL SUPPORTS. FITTINGS NOT INCLUDED AND MUST
BE ORDERED SEPARATELY. CONCEALED ARM SUPPORT AS
REQUIRED TO BE FURNISHED BY OTHERS.

IMPORTANT: Dimensions of fixtures are nominal and may vary within the range of tolerances established by ANSI Standard A112.19.2. These measurements are subject to change or cancellation. No responsibility is assumed for use of superseded or voided pages.



MEETS THE AMERICANS WITH DISABILITIES ACT GUIDE-LINES AND ANSI A117.1 ACCESSIBLE AND USABLE **BUILDINGS AND FACILITIES - CHECK LOCAL CODES.**

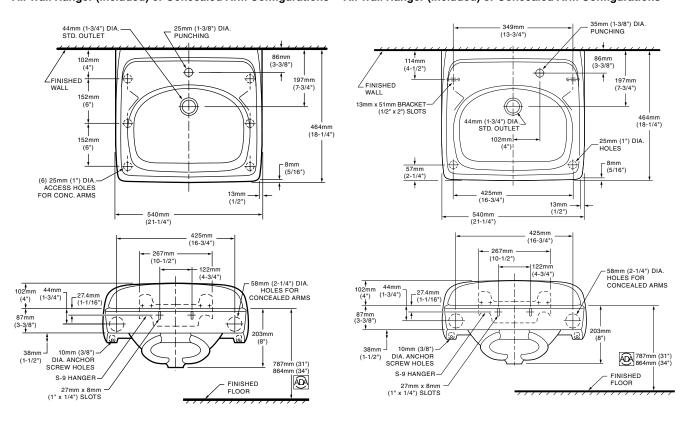
Top of front rim mounted 864mm (34") from finished floor.

BARRIER FREE

VITREOUS CHINA

SINGLE CENTER HOLE CONFIGURATIONS All Wall Hanger (included) or Concealed Arm Configurations

SINGLE CENTER HOLE ON RIGHT CONFIGURATIONS All Wall Hanger (included) or Concealed Arm Configurations



NOTES:

** DIMENSIONS SHOWN FOR LOCATION OF SUPPLIES AND "P" TRAP ARE SUGGESTED. PROVIDE SUITABLE REINFORCEMENT FOR ALL WALL SUPPORTS. FITTINGS NOT INCLUDED AND MUST BE ORDERED SEPARATELY. CONCEALED ARM SUPPORT AS REQUIRED TO BE FURNISHED BY OTHERS.

IMPORTANT: Dimensions of fixtures are nominal and may vary within the range of tolerances established by ANSI Standard A112.19.2. These measurements are subject to change or cancellation. No responsibility is assumed for use of superseded or voided pages.



MEETS THE AMERICANS WITH DISABILITIES ACT GUIDE-LINES AND ANSI A117.1 ACCESSIBLE AND USABLE BUILDINGS AND FACILITIES - CHECK LOCAL CODES.

Top of front rim mounted 864mm (34") from finished floor.