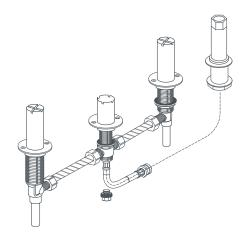


ROMAN TUB FILLER TRIM ROUGH VALVE



- Brass Construction: Durable. Ideal for prolonged contact with water.
- Ceramic Disc Valve Cartridge: Assures a lifetime of drip-free performance.
- Exclusive Handle Alignment System: Allows fine tuning of handle position.

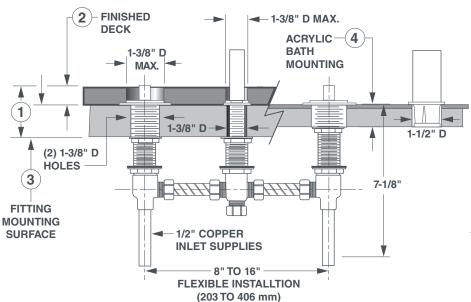
CODES AND STANDARDS

Meets or Exceeds ASME A112.18.1/CSA B125.1 Check local plumbing codes. Some installations may require a vacuum breaker.

DESCRIPTION PRODUCT NUMBER

Roman Tub Filler Trim

Rough Valve D35000910.191



1. DECK THICKNESS TOTAL DECK THICKNESS UP TO 2-1/2"

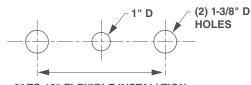
2. FINISHED DECK

FINISHED DECK VARIABILITY ACCOMMODATES DECKING MATERIAL (TILE, MARBLE, CORIAN®...) TO 1" THICK

3. FITTING MOUNTING SURFACE ADJUSTABILITY, TO 1-1/2" THICK

4. ACRYLIC BATHS

ADJUSTABILITY, TO 1-1/2" THICK



8" TO 16" FLEXIBLE INSTALLTION (203 TO 406 mm) DECK MOUNTING HOLES

IMPORTANT: These measurements are subject to change or cancellation. No responsibility is assumed for use of superseded or voided pages.

PART OF LIXIL