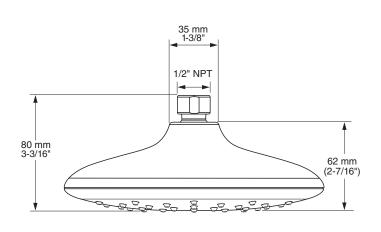


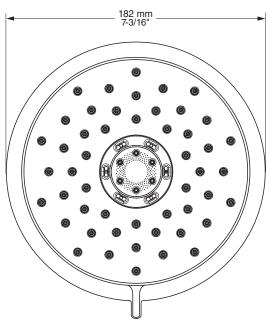




MODEL NUMBER:

☐ 9038074 Spectra®
4-Function Showerhead





GENERAL DESCRIPTION:

Showerhead adjusts from Drench to Sensitive to jet to Massage. Permanent built-in compensating flow control device. 1.8 gpm/6.8 L/min. maximum flow rate.

PRODUCT FEATURES:

Water Saving: WaterSense certified.

Pressure Compensating Flow Control Device: Provides consistent flow over a wide pressure range.

Variety of Spray Functions: Allows the user to select the spray functions best suited to their needs.

SUGGESTED SPECIFICATION

Showerhead shall feature 4 spray functions with maximum 1.8 gpm/6.8 L/min flow rate. Fitting shall be American Standard Model # 9038074.

© 2023 AS America, Inc. 3/23

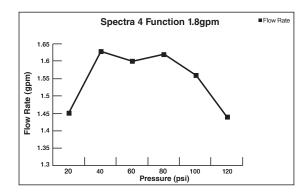


Spectra® Fixed 4-Function Showerhead

CODES AND STANDARDS

These products meet or exceed the following codes and standards:

ASME A112.18.1 CSA B125.1 EPA WaterSense



		Finish Options				
Product		Polished Chrome	Brushed Nickel	Brushed Cool Sunrise	Legacy Bronze	Matte Black
Number	Description	002	295	GN0	278	243
9038074	Spectra® 4-Function Showerhead. 1.8 gpm Max Flow.	/	/	/	/	\
1660240	Standard Shower Arm and Flange	/	/	/	/	/
1660241	Modern Shower Arm and Flange	/	/	/	/	/

© 2023 AS America, Inc. 3/23