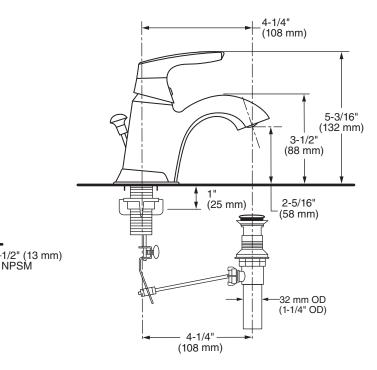




MODEL NUMBER:

- □ 7508101.002 Centerset Lavatory Faucet Pop-up drain. Lever handle. Polished Chrome finish.
- □ 7508101.295 Centerset Lavatory Faucet Pop-up drain. Lever handle. Brushed Nickel (PVD) finish.

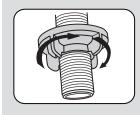


GENERAL DESCRIPTION:

Single control lavatory faucet on 4" centers. Washerless 40 mm ceramic disc valve cartridge. Lever handle. Pop-up drain body with 1-1/4 inch (32 mm) tail piece. 1.2 gpm/4.5 L/min. maximum flow rate.

____6" (152 mm)

4 (102 mm)



HOLE SIZE

1-1/8' (29 mm)

Quick Spin[™] Nuts: Hand tighten No tools required

PRODUCT FEATURES:

Simple Installation: Fast and easy one person installation. Faucet drops in from top. Quick Spin[™] Nuts hand tighten.

Ceramic Disc Valve Cartridge: Assures a lifetime of drip-free performance.

Lead Free: Faucet contains $\leq 0.25\%$ total lead content by weighted average.

SUGGESTED SPECIFICATION

Single control 4" centerset lavatory faucet shall feature metal spout with non-metal waterways with 1/2" male inlet shanks. Shall also feature washerless 40 mm ceramic disc valve cartridge. Shall also feature a pop-up drain. Fitting shall be American Standard Model # 7508101.002. Model # 7508101.295.

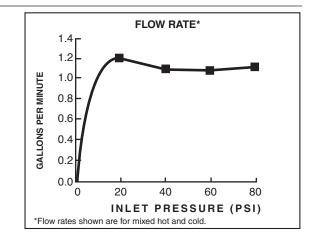


BEDMINSTER[™] 1-HANDLE 4" CENTERSET BATH FAUCET

CODES AND STANDARDS

These products meet or exceed the following codes and standards:

ANSI A117.1 ASME A112.18.1 CSA B125 NSF 61/Section 9 NSF 372



Product Number	Description
7508101.002	Centerset lavatory. Lever handle. Pop-up drain. Quick Spin [™] Nuts. Polished Chrome finish.
7508101.295	Centerset lavatory. Lever handle. Pop-up drain. Quick Spin Nuts. Brushed Nickel (PVD) finish.
And the American Disabilities Act Guidelines	

ADA Meets the American Disabilities Act Guidelines ANSI A117.1 Requirements for the physically challenged.

PART OF LIXIL