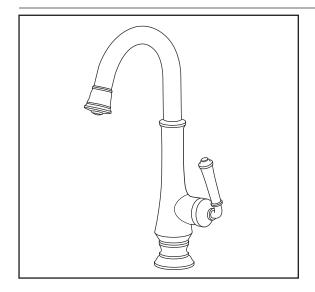
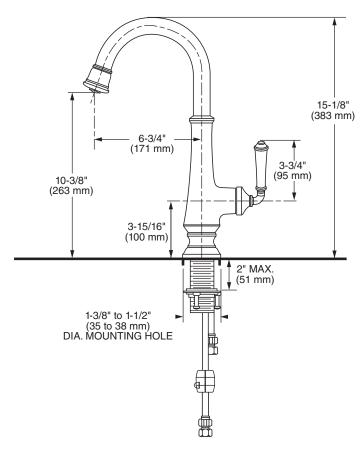


## **DELANCEY™**

# SINGLE CONTROL BAR SINK FAUCET WITH PULL-DOWN SPRAY

# MODEL NUMBER: ☐ 4279410 Pull-Down Faucet





#### **GENERAL DESCRIPTION:**

Metal body and handle with brass swivel spout and pull-down spray. Nylon braided pull out hose complete with two integral check valves. Washerless 35 mm ceramic disc valve cartridge. 28-3/4" long braided flexible supply hoses with 3/8" compression connections. Mounting shank with brass fixation ring. 1.5 gpm/5.7 L/min. maximum flow rate.

## **PRODUCT FEATURES:**

**Ceramic Disc Valve Cartridge:** Assures a lifetime of smooth handle operation and drip-free performance.

**Metal Construction:** Quality materials for durability & long life.

**Lead Free:** Faucet contains ≤ 0.25% total lead content by weighted average.

Pull-Down Spray Head: Single function pull-down

spray head.

Integral Check Valves: Prevents back flow.

#### SUGGESTED SPECIFICATION

Single control kitchen faucet shall feature a metal body with brass pull-down spray. Shall also feature washerless ceramic disc valve cartridge, flexible braided supply hoses and two integral check valves. Fitting shall be American Standard Model # 4279410. \_\_\_\_.

© 2023 AS America Inc. 3/23



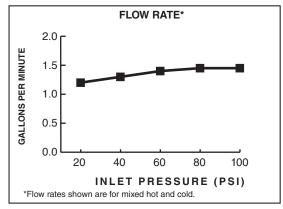
# DELANCEY<sup>™</sup> SINGLE CONTROL BAR SINK FAUCET

WITH PULL-DOWN SPRAY

### **CODES AND STANDARDS**

These products meet or exceed the following codes and standards:

ANSI A117.1 ASME A112.18.1 CSA B125.1 NSF/ANSI/CAN 61: Q<1 NSF/ANSI/CAN 372



1.5 gpm/5.7 L/min. FLOW RATE

3/23

		Finish Options				
		Polished Chrome	PVD Polished Nickel	PVD Stainless Steel	Legacy Bronze	Brushed Cool Sunrise
Product Number	Description	002	013	075	278	GN0
4279410	Pull-Down Kitchen Faucet	<b>/</b>	<b>/</b>	\	<b>/</b>	<b>/</b>

ÁDÀ

Meets the American Disabilities Act Guidelines and **ANSI A117.1** Requirements for the physically challenged.