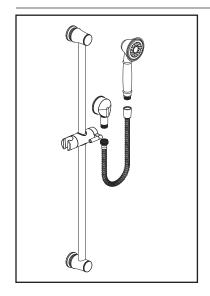


Traditional Slide Bar Shower Kit

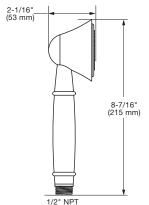



MODEL NUMBER:

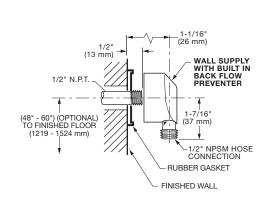
☐ 1662607 Traditional Slide Bar Shower Kit

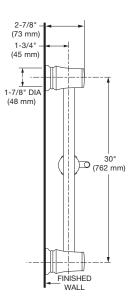
Includes:

Traditional Handheld Shower
Traditional 30" Slide Bar
60" Shower Hose
Wall Supply
1660773
8888035
8888037









GENERAL DESCRIPTION:

Complete shower system kit includes: a wall supply with 1/2" NPT female inlet, 1/2" NPSM male outlet; a 60" (1525 mm) shower hose; a water saving hand shower; and a 30" all metal slide bar. Pressure compensating flow control device. Slide bar features an adjustable shower holder which can be set at any height or position along the bar and angle up to 45°. Kit includes double check valves to prevent cross flow of hot and cold water.

PRODUCT FEATURES:

Water Saving: WaterSense certified.

Pressure Compensating Flow Control Device:Provides consistent flow over a wide pressure range.

HAND SHOWER

Lightweight, Ergonomic Design: For a sure grip even with wet, soapy hands.

SLIDE BAR

Simple Height Adjustment: Allows positioning of the personal shower anywhere along the bar.

SUGGESTED SPECIFICATION

Shower system shall feature a wall supply with 1/2" NPT female inlets, 1/2" NPSM male outlet, 60" hose, hand shower and a 30" all metal slide bar. Hand Shower shall be WaterSense certified in water usage. Hand Shower shall have a pressure compensating control device. Kit shall include double check valves to prevent cross flow of hot and cold water. Fitting shall be American Standard Model # 1662607.

© 2023 AS America, Inc. 3/23



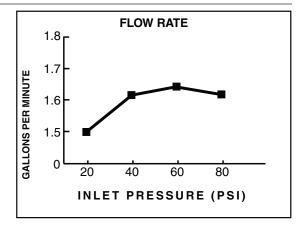
Traditional Hand Shower Kit

CODES AND STANDARDS

These products meet or exceed the following codes and standards:

ASME A112.18.1 CSA B125.1





		Finish					
Due does		Polished Chrome	Polished Nickel	Brushed Nickel	Legacy Bronze	Matte Black	Brushed Cool Sunrise
Product Number	Description	002	013	295	278	243	GN0
1662607	Traditional Slide Bar Shower Kit. Contains hand shower, slide bar, hose and wall supply.	/	/	/	/	/	/