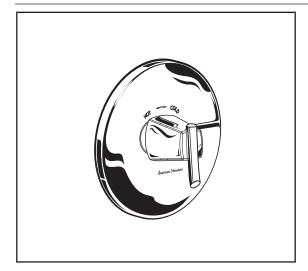
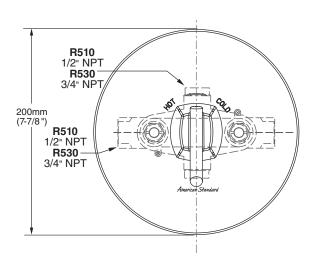


# GREEN TEA® CENTRAL THERMOSTAT LESS VOLUME CONTROL





### **GENERAL DESCRIPTION:**

Cast brass valve body. The single unit contains one handle, which sets the desired temperature. The temperature is maintained by a wax element moving a shuttle valve between hot and cold. Includes Hot Limit Safety Stop. Maximum temperature limit is 112°F. Escutcheon plate is stamped brass. Available with 1/2" or 3/4" NPT inlets and outlets. The valve has a high flow rate, ideal for mutiple outlet installations.

#### **MODEL NUMBER:**

#### TRIM KITS:

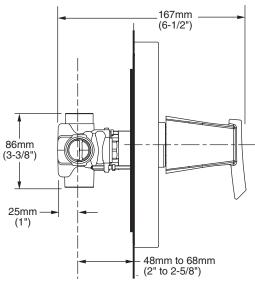
☐ T010.730 Central Thermostat Trim Kit Less volume control, LESS Valve.

#### **ROUGH VALVES:**

- ☐ R510 Rough Valve Body only 1/2" NPT inlets/outlets. LESS Trim.
- R530 Rough Valve Body only 3/4" NPT inlets/outlets. LESS Trim.

- Requires separate on/off volume control.
   When used as a Bath/Shower:
  EITHER

- must use separate on/off volume control for each spray outlet OR
- a diverter tub spout (requires twin ell) IS REQUIRED



#### **PRODUCT FEATURES:**

Brass Casting: Highest quality faucet material for durability & long life.

Wax Thermostatic Unit: Permits shuttle valve to move between the hot and cold seats to maintain the pre-selected constant water temperature.

Back to Back Capable: Hot and cold can be reversed.

Spring-Loaded Check Valves: When the hot and cold water enters the fitting, both supplies pass through the spring-loaded check valves to prevent cross flow of hot and cold water.

Integrated Stop Valves: Ensure easy cleaning and servicing. Adjustable Hot Limit Safety Stop: Limits the amount of hot water allowed to mix with cold. Reduces the risk of accidental scalding. Maximum water temperature limit may be reduced to 104 or 109 degrees Fahrenheit.

## SUGGESTED SPECIFICATION:

Central Thermostat shall feature a cast brass valve body. Thermostat shall be a wax element shuttle valve. Shall also feature 1/2" or 3/4" NPT inlets and outlets. Fitting shall be American Standard Model # T010.730. (Trim Kit) and R510 or R530 (Rough Valve).



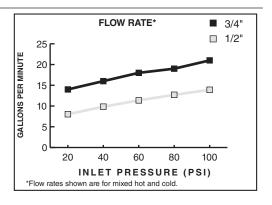
# **GREEN TEA®**

### CENTRAL THERMOSTAT LESS VOLUME CONTROL

# **CODES AND STANDARDS**

These products meet or exceed the following codes and standards:

ASSE 1016 ASME A112.18.1 CSA B125



*				Finish Options	
KITS*	Product		Polished Chrome	PVD Stainless Steel	
≥	Number	Description	002	075	
TR	T010.730*	Central thermostat Trim Kit. Less volume control.			

H VALVE	Product Number	Description
E BOS	R510	Rough Valve Body less trim. 1/2" inlets/outlets.
RO	R530	Rough Valve Body less trim. 3/4" inlets/outlets.

<sup>\*</sup>NOTE: • When used as a Bath/Shower a separate on/off volume control for each spray outlet must be used.

Requires twin ell twin ell - (must be ordered separately) for use with diverter spouts.

#### \*\* ROUGH & TRIM MUST BE ORDERED SEPARATELY.

Meets the American Disabilities Act Guidelines and ANSI A117.1 Requirements for the physically challenged.

<sup>•</sup> Requires separate on/off volume control.