



# **GENERAL DESCRIPTION**

Durable brass construction. Rigid brass and copper waterway. 40mm ceramic disc valve cartridge. Metal single function personal shower with easy to clean spray face features a 59" long metal hose.

1.8 gpm/6.8 L/min. maximum flow rate. Includes double check valves to prevent back flow.

# **PRODUCT FEATURES**

**Brass Construction:** Durable. Ideal for prolonged contact with water.

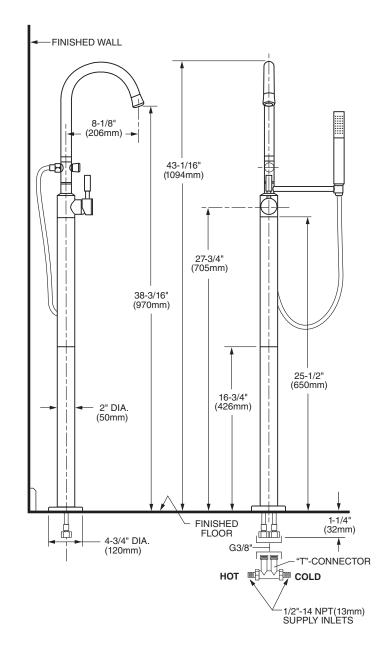
Ceramic Disc Valve Cartridge: Assures a lifetime

of drip-free performance.

Choice of Finishes: Wide range of durable finishes.

#### MODEL NUMBER

2764951 Free Standing Bathtub Faucet Personal Shower. Metal Lever Handle.



#### SUGGESTED SPECIFICATION:

Free standing tub filler shall feature brass construction. Shall also feature 40mm ceramic disc valve cartridge. Fitting shall be American Standard Model #2764951.\_\_\_.

© 2025 AS America Inc. 2/25



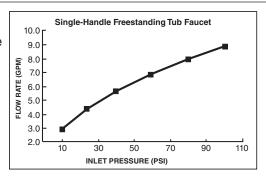
# **Colony Pro**<sup>®</sup> Freestanding Tub Filler

### **CODES AND STANDARDS**

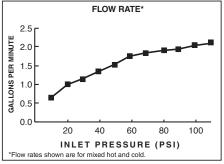
These products meet or exceed the following codes and standards:

ASME A112.18.1 CSA B125.1

Check local plumbing codes. Some installations may require a vacuum breaker.







HAND SHOWER FLOW

# CEC

		Finish Options		
Product		Polished Chrome	Brushed Nickel	Legacy Bronze
Number	Description	002	295	278
2764951	Free Standing Bathtub Faucet. Personal shower. Metal Lever handle.	<b>/</b>	<b>\</b>	<b>/</b>